

Modular Cooking Range Line 700XP Half Module Electric Bain Marie Top

ITEM #	
MODEL #	
NAME #	
SIS #	
AIA#	



371096 (E7BMEDB000)

Electric Bain-marie Top with 1GN1/1 well

Short Form Specification

Item No.

To be installed on open base installations, bridging supports or cantilever systems. Maintains cooked food at serving temperature by using hot water inside the well. Water temperature controlled by thermostat with maximum temperature of 90 °C. Exterior panels in stainless steel with Scotch Brite finish. One piece pressed work top in 1.5 mm thick stainless steel. Right-angled side edges to allow flush-fitting junction between units.

Main Features

- Unit to be mounted on open base cupboards, bridging supports or cantilever systems.
- Bain Marie used for keeping cooked food at serving temperatures using hot water.
- Incoloy armoured heating elements positioned beneath the base of the well.
- Water basin is seamlessly welded into the top of the appliance.
- Filling water level is plate-marked on the side of the well.
- Unit to feature manual refill of well.
- Water temperature controlled by thermostat with maximum temperature value of 90 °C.
- Basin drained by tap on the front of the machine.
- All major compartments located in front of unit for ease of maintenance.
- Suitable for countertop installation.

Construction

- All exterior panels in Stainless Steel with Scotch Brite finishing.
- One piece pressed 1.5 mm work top in Stainless steel
- Model has right-angled side edges to allow flush fitting joints between units, eliminating gaps and possible dirt traps.

APPROVAL:





Modular Cooking Range Line 700XP Half Module Electric Bain Marie Top

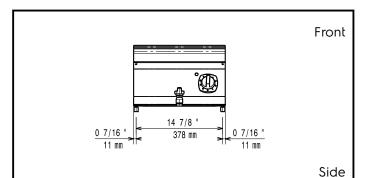
Optional Accessories

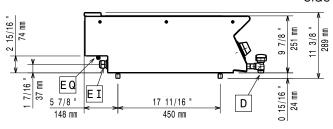
optional Accessories		
 Junction sealing kit 	PNC 206086	
• Support for bridge type installation, 800mm	PNC 206137	
• Support for bridge type installation, 1000mm	PNC 206138	
• Support for bridge type installation, 1200mm	PNC 206139	
• Support for bridge type installation, 1400mm	PNC 206140	
• Support for bridge type installation, 1600mm	PNC 206141	
• Support for bridge type installation, 400mm	PNC 206154	
Chimney upstand, 400mm	PNC 206303	
Right and left side handrails	PNC 206307	
Back handrail 800 mm	PNC 206308	
 Stainless steel grids with drain shape for free standing wide grills (700XP) 	PNC 206411	
• Frontal handrail, 400mm	PNC 216046	
• Frontal handrail, 800mm	PNC 216047	
 Frontal handrail, 1200mm 	PNC 216049	
 Frontal handrail, 1600mm 	PNC 216050	
 Large handrail - portioning shelf, 400mm 	PNC 216185	
 Large handrail - portioning shelf, 800mm 	PNC 216186	
 2 side covering panels for top appliances 	PNC 216277	
Drilled false bottom half module for bain-marie	PNC 921622	
Water filling tap for bain-marie top	PNC 921627	



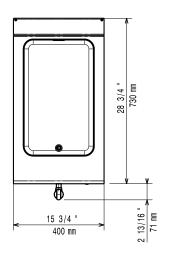


Modular Cooking Range Line 700XP Half Module Electric Bain Marie Top





D = Drain
EI = Electrical inlet (power)
EQ = Equipotential screw



Electric

Supply voltage: 220-230 V/1 ph/50-60 Hz

Predisposed for:

Total Watts: 1.5 kW

Water:

Top

Water Drain: 2"(50 mm)

Key Information:

If appliance is set up or next to or against temperature sensitive furniture or similar, a safety gap of approximately 150 mm should be maintained or some form of heat insulation fitted.

Usable well dimensions

(width): 306 mm

Usable well dimensions

(height): 156 mm

Usable well dimensions (depth): 510 mm

Thermostat Range: 30 °C MIN; 90 °C MAX

External dimensions, Width: 400 mm External dimensions, Depth: 730 mm External dimensions, Height: 250 mm 20 kg Net weight: Shipping weight: 22 kg Shipping height: 530 mm Shipping width: 460 mm Shipping depth: 820 mm Shipping volume: 0.2 m³ Certification group: **EBM74**

